

# Instruction Manual

# Fun Pop 4oz Popper

Model No. 2404, 2404EX





10700 Medallion Drive, Cincinnati, Ohio 45241-4807 USA



# SAFETY PRECAUTIONS



#### DANGER

Machine must be properly grounded to prevent electrical shock to personnel. Failure to do so could result in serious injury, or death.

Do NOT immerse any part of this equipment in water.

Do NOT use excessive water when cleaning.

Keep cord and plug off the ground and away from moisture.

Always unplug the equipment before cleaning or servicing.

008GEND1012



#### **A** WARNING

To avoid burns, do NOT touch heated surfaces.

Do NOT place or leave objects in contact with heated surfaces. (Gold Medal Products does not assume any liability for injury due to careless handling and/or reckless operation of this equipment.)

009GHW1012



#### **A** WARNING

ALWAYS wear safety glasses when servicing this equipment.

010GENW1012



#### WARNING

Any alterations to this equipment will void the warranty and may cause a dangerous situation. NEVER make alterations to the equipment. Make sure all machine switches are in the OFF position before plugging the equipment into the receptacle.

011GENW1012



#### **A** CAUTION

Do NOT allow direct contact of this equipment by the public when used in food service locations. Only personnel trained and experienced in the equipment operation may operate this equipment.

Carefully read all instructions before operation.

012GENC1012



#### A CAUTION

This machine is NOT to be operated by minors. Minors are classified as anyone under the age of 18.

007GENC1012

**NOTE:** Improvements are always being made to Gold Medal Products' equipment. This information may not be the latest available for your purposes. It is critical that you call Gold Medal Products technical Service Department at 1-800-543-0862 for any questions about your machine operations, replacement parts, or any service questions.



# **INSTALLATION INSTRUCTIONS**

## **Inspection of Shipment**

Unpack all cartons and check thoroughly for any damage that may have occurred during transit. Damage claims should be filed immediately with the transportation company.

## Setup

Your new Popper is completely assembled and tested at the factory. Remove all packing material and tape before starting operation.

## **Electrical Requirements**

The following power supply must be provided:

2404: 120V, 688W, 60Hz,

**2408EX:** 230V, 688W, 50Hz

### **A** DANGER



Machine must be properly grounded to prevent electrical shock to personnel. Failure to do so could result in serious injury, or death.

Do NOT immerse any part of this equipment in water.

Do NOT use excessive water when cleaning.

Keep cord and plug off the ground and away from moisture.

Always unplug the equipment before cleaning or servicing.

Your electrician must furnish sufficient power for proper machine operation. We recommend this popper be on a dedicated and protected circuit. Failure to wire properly will void the warranty and may result in damage to the machine. It is Gold Medal Products Company's recommendation that this machine be plugged directly into a wall outlet. The use of extension cords is not recommended due to safety concerns, and may cause sacrificed and/or reduced performance.

#### **Before You Plug In Machine**

- 1. Make sure the wall outlet can accept the grounded plugs (where applicable) on the power supply cord.
- 2. The wall outlet must have the proper polarity. If in doubt, have a competent electrician inspect the outlet and correct if necessary.
- 3. **DO NOT** use a grounded to un-grounded receptacle adapter.



# **OPERATING INSTRUCTIONS**

### **Controls and Their Functions**

#### LIGHT/WARMER SWITCH

This switch heats the bottom of the corn pan and turns on the light.

#### **KETTLE MOTOR SWITCH**

This switch turns on the motor which drives the kettle agitator shaft.

#### KETTLE HEAT SWITCH

This switch turns on the heat element.

## **Amount of Popcorn and Oil**

Your new popper is equipped with a corn measure cup. Popcorn popped in coconut oil stays fresher longer. Coconut oil does not leave black deposits in your kettle like other oils.

Corn charge: 4 oz.

Oil charge: 1oz to 1.3oz. Flavacol: 1/2 tablespoon

#### 4 Oz. Accessory Pack

Part No. 2071NM: Scoop

Part No. 44445: Corn Measure Cup Part No. 47678: Flavacol Measure Part No. 44446: Oil Measure Cup



# **CARE AND CLEANING**

- 1. Each time you finish a series of popping, wipe the outside of the kettle with a soft cloth to remove any oil drippings on the outside of the kettle.
- 2. After you finish popping for the day, allow kettle to cool until it is not too hot to handle, but still warm.
- 3. Unplug kettle and remove it from the machine.
- 4. With a cloth, wipe out the inside of the kettle, kettle lid, crossbar, outside and underneath of the kettle.
  - **DO NOT** place the kettle in water. This will cause damage to the electrical components and will void your warranty.
- 5. Cleaning the cabinet of your machine is easy. Take a clean cloth and wipe excess grease from the glass. Wipe the outside of the machine also.

**NOTE:** Never use a glass or plastic cleaner that contains ammonia. It will crack the plastic on the machine.



Good sanitation practice demands that all food cooking equipment be cleaned regularly. A clean looking, well-kept machine is one of the best ways of advertising your product.



# **MAINTENANCE INSTRUCTIONS**



## **A** DANGER

Do NOT immerse the equipment in water. Unplug your machine before servicing.



#### **A** WARNING

Adequate eye protection must be used when servicing this equipment to prevent eye injury.



#### **A** CAUTION

THE FOLLOWING SECTIONS OF THIS MANUAL ARE INTENDED ONLY FOR QUALIFIED SERVICE PERSONNEL WHO ARE FAMILIAR WITH ELECTRICAL EQUIPMENT. THESE ARE NOT INTENDED FOR THE OPERATOR.



# ORDERING SPARE PARTS

- 1. Identify the needed part by checking it against the photos, illustrations, and/or parts list.
- 2. When ordering, please include part number, part name, and quantity needed.
- 3. Please include your model number, serial number, and date of manufacture (located on the machine nameplate) with your order.
- 4. Address all parts orders to:

Parts Department Gold Medal Products Co. 10700 Medallion Drive Cincinnati, Ohio 45241-4807

Or, place orders by phone or online:

Phone: (800) 543-0862

(513) 769-7676


Fax: (800) 542-1496

(513) 769-8500

E-mail: <u>info@gmpopcorn.com</u>
Web Page: <u>www.gmpopcorn.com</u>




# **Cabinet Exterior**



| Item | Part No. | Model(s) | Part Description                    | Qty. |
|------|----------|----------|-------------------------------------|------|
| 1    | 22038    | 2404     | LEAD-IN CORD ASSEMBLY               | 1    |
|      | 42372    | 2404EX   | POWER CORD                          | _ 1  |
| 2    | 55060    | ALL      | TOP HINGE BRACKET                   | 1    |
| 3    | 55061    | ALL      | BOTTOM HINGE BRACKET                | 1    |
| 4    | 55089    | ALL      | TOP DOME ASSEMBLY                   | 1    |
| 5    | 55101    | ALL      | DOME COVER                          | 1    |
| 6    | 47120    | ALL      | KNOB LID LEFT                       | 2    |
| 7    | 55104    | ALL      | LATCH CATCH                         | 1    |
| 8    | 56011    | 2404     | DOOR ASSEMBLY (includes item no. 2) | 1    |
| O    | 55068    | 2404EX   | DOOR 40Z POPPER                     | 1    |
| 9    | 55065    | ALL      | DROP PANEL                          | 1    |
| 10   | 50013    | ALL      | MAGNET                              | 1    |
| 11   | 20066    | ALL      | SCREW (for knob)                    | 1    |
| 12   | 76026    | ALL      | STRAIN RELIEF                       | 1    |
| 13   | 87247    | ALL      | RUBBER BUMPER FOOT (not shown)      | 4    |




# **Cabinet Interior**



| Item | Part No. | Model(s) | Part Description      | Qty. |
|------|----------|----------|-----------------------|------|
| 1    | 47060    | ALL      | SPUR GEAR             | 1    |
| 2    | 55098A   | ALL      | GEAR BLOCK ASSEMBLY   | 1    |
| 3    | 55076    | ALL      | SWITCH MOUNT BOX      | 1    |
| 4    | 42947    | 2404     | 50W COATED BULD       | 1    |
|      | 13122    | 2404EX   | 40W 240V COATED FLOOD | 1    |
| 5    | 55070    | ALL      | FRONT HANGER ARM      | 1    |
| 6    | 55071    | ALL      | REAR HANGER ARM       | 1    |
| 7    | 42532    | ALL      | DPST ROCKER SWITCH    | 3    |




# **Cabinet Bottom**



| Item | Part No. | Model(s) | Part Description                          | Qty. |
|------|----------|----------|---|------|
| 1    | 55077    | ALL      | WIRE ROUTE COVER                          | 1    |
| 2    | 55069    | ALL      | CORN PAN                                  | 1    |
| 3    | 49100    | ALL      | OLD MAID PAN                              | 1    |
| 4    | 55063    | 2404     | BASE PAN                                  | 1    |
|      | 55063EX  | 2404EX   | EXPORT BASE PAN                           |      |
| 5    | 40557    | 2404     | 120V 20W FOIL HEATER (bottom of corn pan) | 1    |
|      | 40557EX  | 2404EX   | 230V 20W FOIL HEATER (bottm of corn pan)  | 1    |

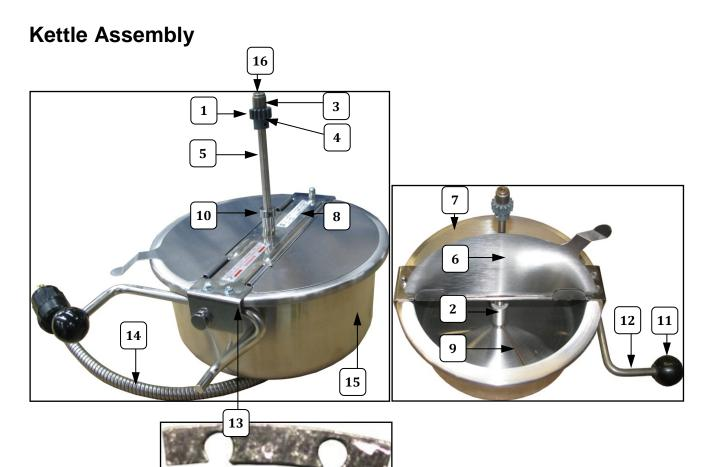


# **Motor Plate**



| Item | Part No. | Model(s) | Part Description      | Qty. |
|------|----------|----------|-----------------------|------|
| 1    | 56050    | ALL      | LIGHT BULB SOCKET     | 1    |
| 2    | 55066    | ALL      | LIGHT CONE            | 1    |
| 3    | 49045    | 2404     | 120V MOTOR            | 1    |
|      | 49045EX  | 2404EX   | 230V MOTOR            | 1    |
| 4    | 49330    | ALL      | 15A KETTLE RECEPTACLE | 1    |






| Item | Part No. | Model(s) | Part Description     | Qty. |
|------|----------|----------|----------------------|------|
| 1    | 47060    | ALL      | SPUR GEAR            | 1    |
| 2    | 54007    | ALL      | AGITATOR WEIGHT      | 1    |
| 3    | 47106    | ALL      | NEEDLE BEARING       | 1    |
| 4    | 41742    | ALL      | SET SCREW            | 3    |
| 5    | 54007    | ALL      | AGITATOR SHAFT       | 1    |
| 6    | 55074    | ALL      | FRONT LID WITH TAB   | 1    |
| 7    | 55073    | ALL      | REAR KETTLE LID      | 1    |
| 8    | 54006    | ALL      | CROSSBAR ASSEMBLY    | 1    |
| 9    | 54030    | ALL      | STIR ROD             | 1    |
| 10   | 46649    | ALL      | SET COLLAR           | 3    |
| 11   | 47110    | ALL      | KNOB DUMP HANDLE     | 1    |
| 12   | 49314    | ALL      | RH DUMP HANDLE       | 1    |
| 13   | 49362    | ALL      | SPACER DUMP HANDLE   | 1    |
| 14   | 54028    | ALL      | KETTLE LEAD ASSEMBLY | 1    |
| 15   | 54004    | ALL      | KETTLE SHELL         | 1    |
| 16   | 49701    | ALL      | RETAINING RING       | 1    |



# **Kettle Assembly**

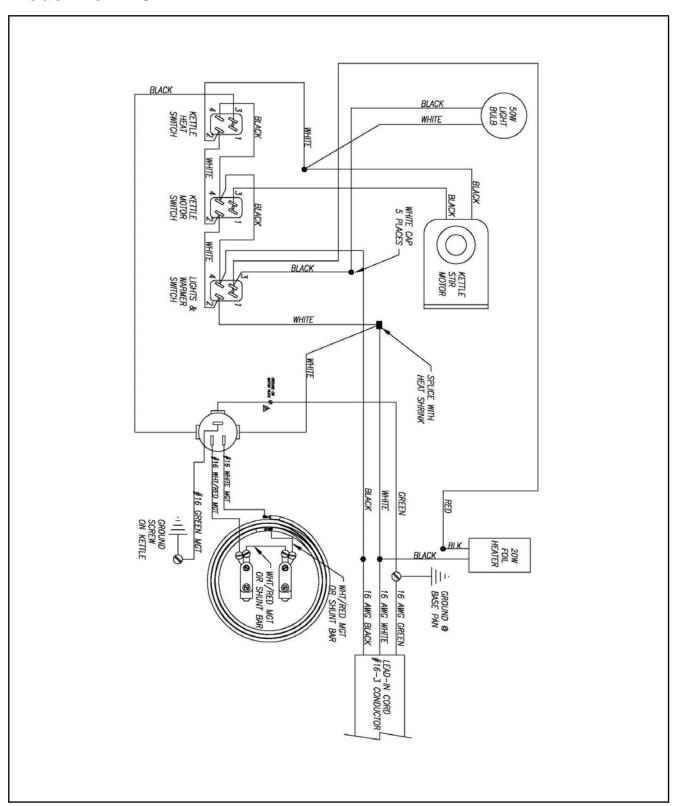


| Item | Part No. | Model(s) | Part Description         | Qty. |
|------|----------|----------|--------------------------|------|
| 1    | 76702    | 54000    | THERMOSTAT 525°F         | 1    |
| 2    | 76089    | 54000    | THERMOSTAT 450°F         | 1    |
|      | 76089    | 54000EX  | THERMOSTAT 450°F         | 2    |
| 3    | 47193    | ALL      | THERMOSTAT SHUNT BAR     | 1    |
| 4    | 54003    | ALL      | KETTLE GASKET            | 1    |
| 5    | 54027    | 54000    | KETTLE/HEAT ELEMENT 4 OZ | 1    |
|      | 54027EX  | 54000EX  | 925W KETTLE/HEATER       | 1 1  |



# **WIRING DIAGRAM**

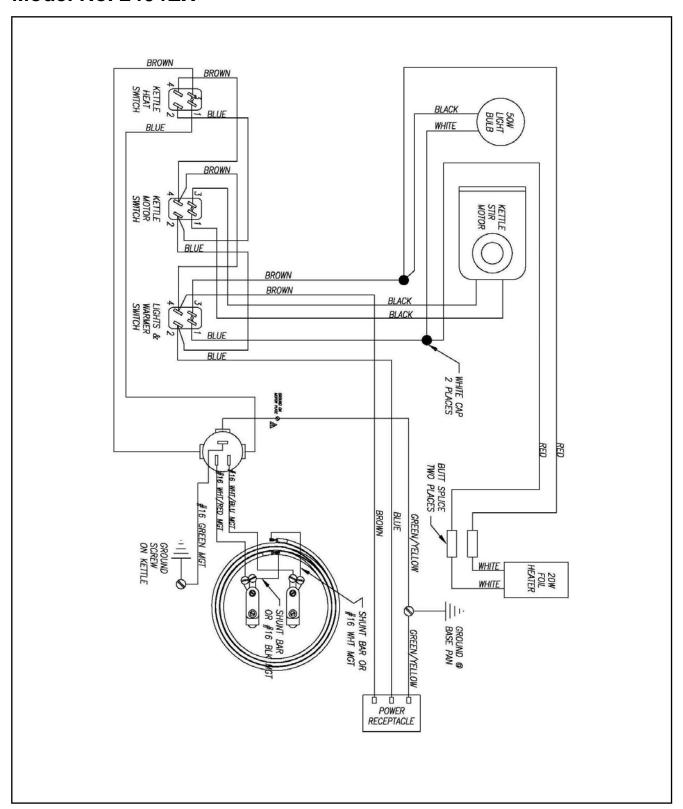
## Model No. 2404





# **WIRING DIAGRAM**

## Model No. 2404EX





## WARRANTY

WE WARRANT to the original purchaser the Gold Medal equipment sold by us to be free from defects in material or workmanship under normal use and service. Our obligation under this warranty shall be limited to the repair or replacement of any defective part for a period of six (6) months from the date of sale to the Original Purchaser with regard to labor and two (2) years with regard to parts and does not cover damage to the equipment caused by accident, alteration, improper use, voltage, abuse, or failure to follow instructions.

THIS WARRANTY IS IN LIEU OF ALL OTHER WARRANTIES EXPRESSED OR IMPLIED, AND OF ALL OTHER OBLIGATIONS OR LIABILITIES ON OUR PART, INCLUDING THE IMPLIED WARRANTY OF MERCHANTIBILITY. THERE ARE NO WARRANTIES WHICH EXTEND BEYOND THE DESCRIPTION ON THE FACE HEREOF. We neither assume, nor authorize any other person to assume for us, any other obligation or liability in connection with the sale of said GOLD MEDAL equipment or any part thereof.

The term "Original Purchaser" as used in this warranty shall be deemed to mean that person, firm, association, or corporation who was billed by the GOLD MEDAL PRODUCTS COMPANY, or their authorized distributor for the equipment.

THIS WARRANTY HAS NO EFFECT AND IS VOID UNLESS THE ORIGINAL PURCHASER FIRST CALLS GOLD MEDAL PRODUCTS COMPANY AT 1-800-543-0862 TO DISCUSS WITH OUR SERVICE REPRESENTATIVE THE EQUIPMENT PROBLEM, AND, IF NECESSARY, FOR INSTRUCTIONS CONCERNING THE REPAIR OR REPLACEMENT OF PARTS.

NOTE: This equipment is manufactured and sold for commercial use only.



10700 Medallion Drive, Cincinnati, Ohio 45241-4807 USA

www.gmpopcorn.com

Phone: (800) 543-0862 (513) 769-7676

Fax: (800) 542-1496

(513) 769-8500